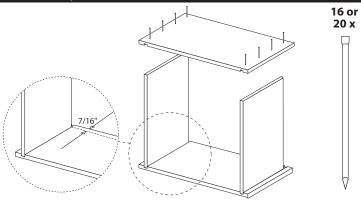
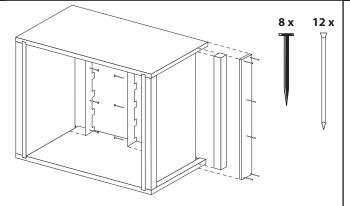
# Assembly Instructions - WBC Brood Chamber

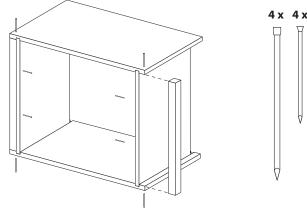


Lay side panel flat. Insert suppport panels chamfer sloping down and outwards into rebates. The top edge must be 7/16" below the top edge of the side panel. Nail side panels to support boards using 16 x 40 mm lost head nails, (20 nails if making a 14 x 12 chamber)

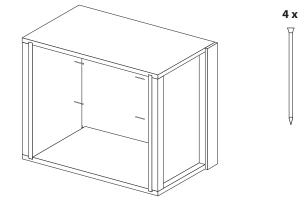


Fit second pair of blocks between side panels and nail side strips to side panels, flush to top edge of side panels, using 12 x 25 mm pins. Fit Frame Separators to inside of side panels as shown, using 8 x 19mm frame nails.

## MAISEMORE APIARIES



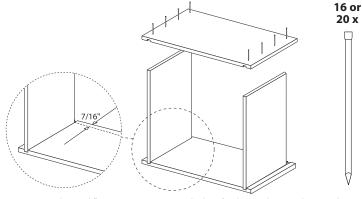
Place side blocks in position, flush to corners as shown and nail in position using 4 x 25 mm pins and 4 x 40 mm lost head nails



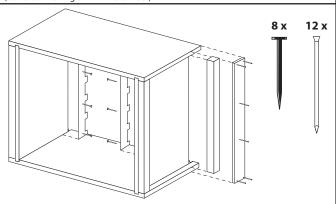
Nail through side panels into side blocks using 4 x 25 mm pins, ensuring side blocks remain flush with lower edge of side strip.

Old Road, Maisemore, Gloucester, GL2 8HT Tel: 01452 700289 Fax: 01452 700196 email: sales@bees-online.co.uk www.bees-online.co.uk www.honey-online.co.uk

### Assembly Instructions - WBC Brood Chamber

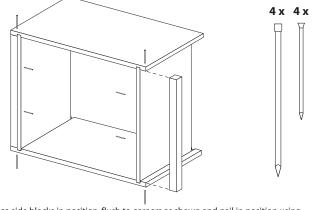


Lay side panel flat. Insert suppport panels chamfer sloping down and outwards into rebates. The top edge must be 7/16" below the top edge of the side panel. Nail side panels to support boards using 16 x 40 mm lost head nails, (20 nails if making a 14 x 12 chamber)

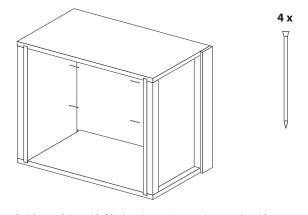


Fit second pair of blocks between side panels and nail side strips to side panels, flush to top edge of side panels, using 12 x 25 mm pins. Fit Frame Separators to inside of side panels as shown, using 8 x 19mm frame nails.

## **MAISEMORE APIARIES**

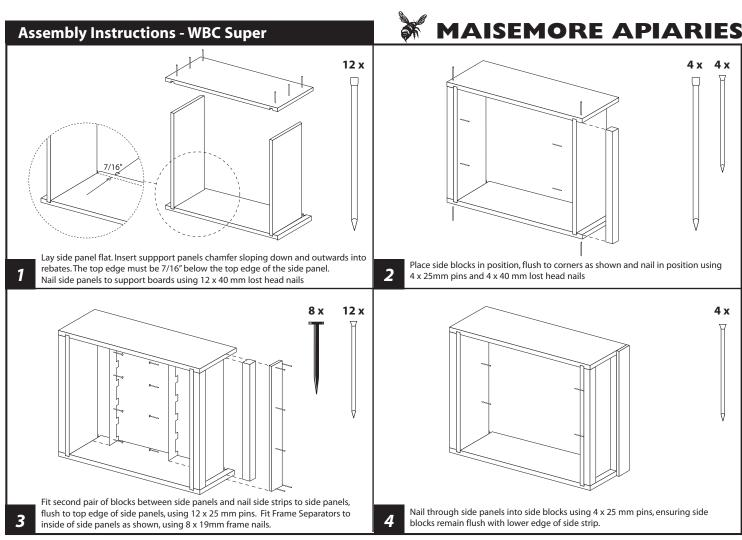


Place side blocks in position, flush to corners as shown and nail in position using 4 x 25 mm pins and 4 x 40 mm lost head nails

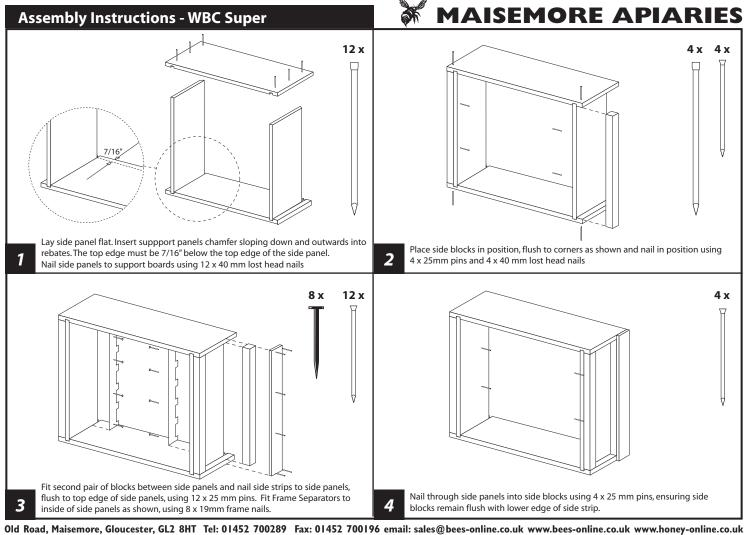


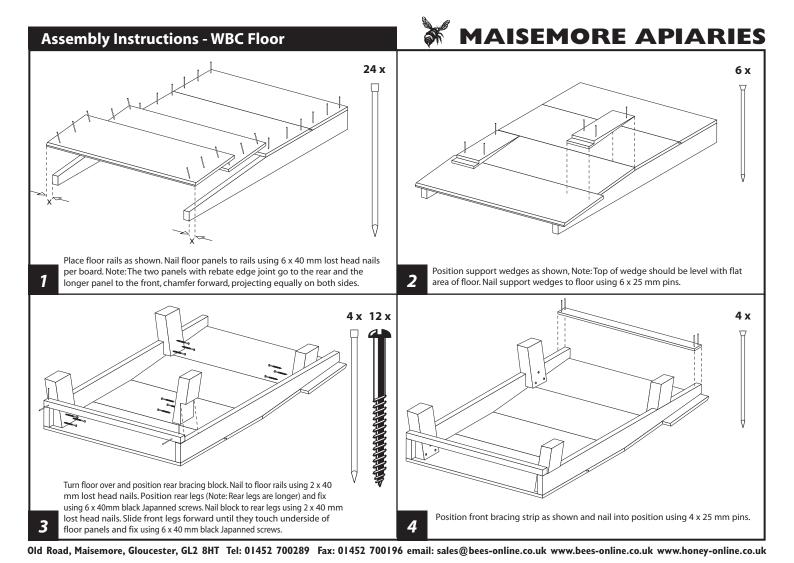
Nail through side panels into side blocks using 4 x 25 mm pins, ensuring side blocks remain flush with lower edge of side strip.

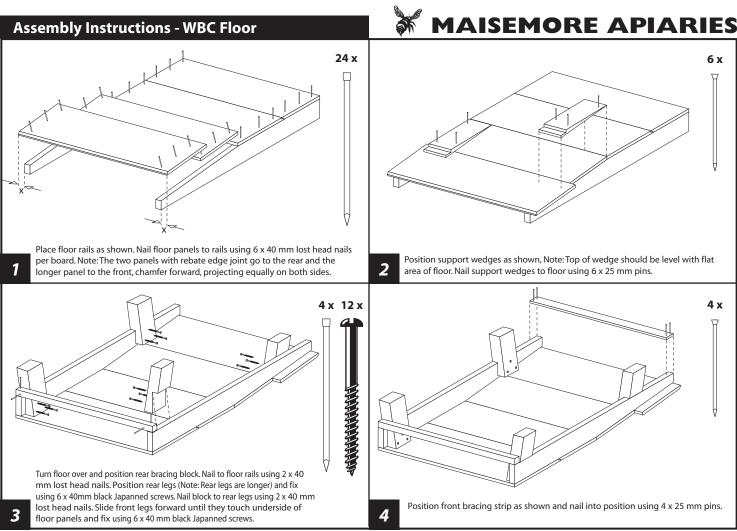
Old Road, Maisemore, Gloucester, GL2 8HT Tel: 01452 700289 Fax: 01452 700196 email: sales@bees-online.co.uk www.bees-online.co.uk www.honey-online.co.uk

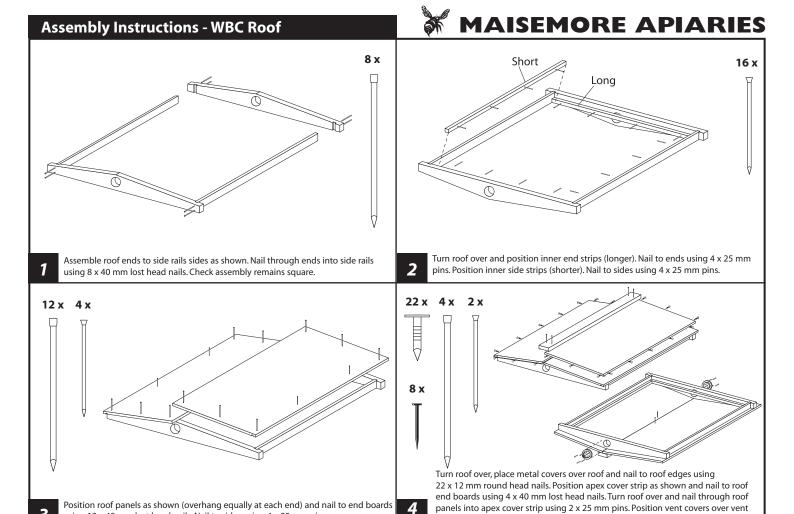


Old Road, Maisemore, Gloucester, GL2 8HT Tel: 01452 700289 Fax: 01452 700196 email: sales@bees-online.co.uk www.bees-online.co.uk www.honey-online.co.uk





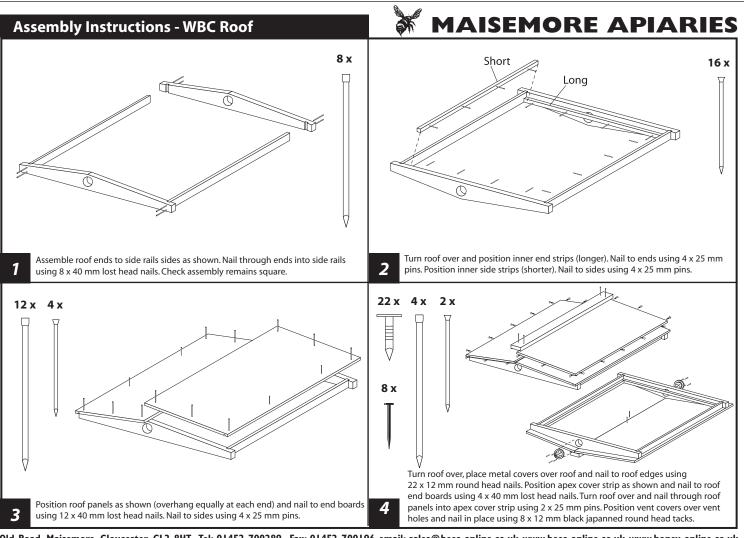


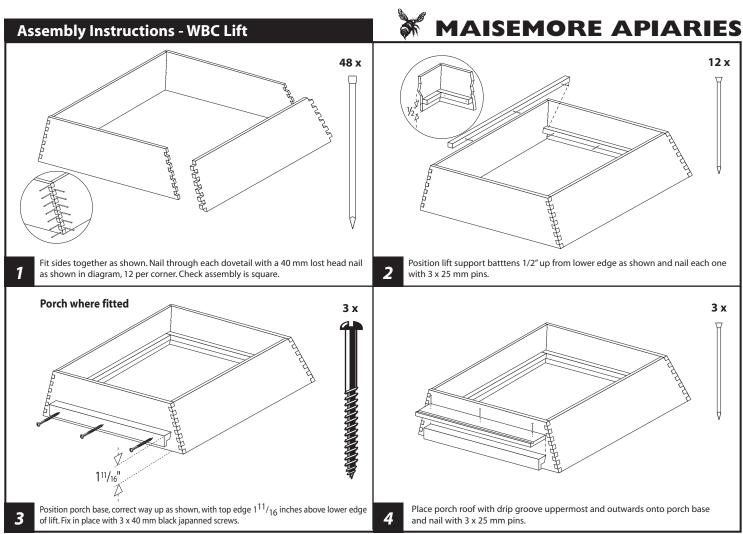


Old Road, Maisemore, Gloucester, GL2 8HT Tel: 01452 700289 Fax: 01452 700196 email: sales@bees-online.co.uk www.bees-online.co.uk www.honey-online.co.uk

holes and nail in place using 8 x 12 mm black japanned round head tacks.

using 12 x 40 mm lost head nails. Nail to sides using 4 x 25 mm pins.





Old Road, Maisemore, Gloucester, GL2 8HT Tel: 01452 700289 Fax: 01452 700196 email: sales@bees-online.co.uk www.bees-online.co.uk www.honey-online.co.uk

